

# AFTERMARKET PARTS CATALOG

Your only source for NO-SLACK® technology



We make it **EASY** 

















www.fifthwheel.com



Introduction	Page
Part Number Identification	3
Measurements	3
Serial Number Location	3
Top Plate Options	4
No-Slack® Part Information No-Slack® top plate kits No-Slack® H7 kits No-Slack® H(X)5092 kits	7
3000 part information	
CD700 Auto Hauler	10

	Page
Complete Assemblies1	1-12
Slide Brackets and Rails	
NWB	13
LWB	
LWO	15
ATB	16
AWB	17
HDS	_
AWX	19
Stationary Options	
Fixed	20
No-Tilt (Blocked) Fifth Wheels	21
Pin and Rushing Kits	22

Helpful Information	Page
Important Application Notes	23
Duty Restrictions	24
Lubrication	25
Jaw/Wedge Adjustment	26
Cold Weather Maintenance .	27

### We make it **EASY**

### Fontaine's customer support is unmatched in the aftermarket. We are your fifth wheel experts: providing cost-

cutting training; "How-To" videos; printed materials; digital materials... whatever it takes to help you find the fifth wheel information you need quickly and easily.

### These tools are available on our moble apps and at fifthwheel.com.



Convert Holland or Jost assembly part numbers to Fontaine No-Slack



Download iPhone or Android version. Links at fifthwheel.

app



Easy Model# or Serial# lookup to find your parts



Chat at www.fifthwheel.com



Find the best fifth wheel to meet your needs



EASY order tracking now available!



Learn about the genuine No-Slack fifth wheels



How-To Videos/Training at www.fifthwheel.com or use the mobile app!



Find your nearest dealer or repair facility

### www.fifthwheel.com

### Part Number Identification

**Mounting height** 

Actual height from

truck frame to top

7125 = 7 - 1/8"

7250 = 7 - 1/4"

8375 = 8-3/8"

9750 = 9-3/4"

**6750** = 6-3/4"

of fifth wheel.

Examples:

This guide explains the nomenclature for Fontaine Fifth Wheel complete assembly part numbers.

See example part number at right:

### SL6NWB67501

### Release

**SL** = Side left

SR = Side right

AA = Air actuated

**BL** = Blocked left (H7 only)

**AL** = Auto-lube left

**SLE** = Electronic lock indicator left (7000 only)

### Top plate model

= No-Slack® 6000 Stamped Steel

7 = No-Slack® 7000 Cast

 $\mathbf{C} = 7000CC Clean$ Connect Cast

H7 = No-Slack® H7 Cast

NT = No-Slack® NT Stamped Steel (Discontinued)

**H** = No-Slack<sup>®</sup> 5092 Cast (Discontinued)

Plate Mounts

### **Mounting Bracket model**

Slides

**NWB** Light weight slide bracket

LWB Light weight slide bracket

LW0 Light weight slide bracket

**ATB** Slide bracket

AWB Slide bracket

HDS No-tilt ready\* slide

NHDS = No-tilt slide AWX = Slide bracket

Fixed Mounts

**BSL** Stationary bracket mount

FMA Stationary bracket mount

### No-Tilt (Blocked) Mounts

**BLH7AWB** = Blocked Air slide

bracket

H7NPMH Blocked Stationary

short plate mount

Slide travel

Sliding fifth

Examples:

12 = 12" slide

24 = 24" slide

36 = 36" slide

48 = 48" slide

wheels only.

12 = 12" slide

H7NPMX **Blocked Stationary** short plate mount

**PMX** = No-tilt ready\* stationary plate \*You can convert HDS, HDI, PMH and PMX to no-tilt with

**PMH** = No-tilt ready\* stationary plate

**PML** = Adjustable plate mount

**APB** = Adjustable plate mount

**PS5** = Stationary plate mount

easy install KIT-NO-TILT.

### How do I measure a fifth wheel?

The installed height of all Fontaine models is measured from the top of the truck frame to the top of the fifth wheel. For standard models dimension "A" is a part of the model number. For example, if dimension "A" in this diagram is 7.75 inches, it would appear in the model number as 7750 (Example: SL7AWB775024).

#### How do I find the serial number

Serial number engraved directly into the right side of fifth wheel skirt. Note: position 5 and 6 of the serial number indicates the year built. Serial number is always 9 digits.



Measurements & Serial Number Location

No-Slack® right side view serial number location





#### No-Slack® 6000 series

Up to 95,000 lbs gross combination weight (GCW) if used on an NWB Up to 115,000 lbs gross combination weight (GCW) PML, LWB 50,000 lbs vertical load

The Fontaine 6000 Series pressed steel fifth wheel cuts weight without cutting performance or load rating. The proven design was made possible by Finite Element Analysis technology and strategic placement of high strength alloy steel. This lighter 6000 Series No-Slack® fifth wheel combined with NWB mounting bracket is approximately 60 lbs lighter with no reduction in load ratings. The 6000 features the same legendary No-Slack® locking technology. Lock automatically self-adjusts to the trailer kingpin for a smoother ride, lower maintenance costs and longer component life. The 6000 series is rated for standard to moderate duty on-highway use only, including tankers. Some restrictions may apply please see LT-076 application guide on website for details.



#### No-Slack® 7000 series

Up to 115,000 lbs gross combination weight (GCW) if used on an PML or LWB Up to 140,000 lbs gross combination weight (GCW) PMH, PMX, HDI or HDS 55,000 lbs vertical load

The 7000 series offers all the benefits of our 6000 series, but in a cast design rather than pressed steel. It features the self-adjusting No-Slack® locking mechanism. Some restrictions may apply please see LT-076 application guide on website for details. The 7000 is also available on the new no-tilt fifth wheel assemblies to accommodate frameless dump applications.



#### No-Slack® 7000CC series Clean Connect™

Up to 115,000 lbs gross combination weight (GCW) if used on an PML or LWB 55,000 lbs vertical load

The 7000CC series Clean-Connect™ offers all the benefits of the 7000 series fifth wheels plus the added benefit of a grease free top plate surface. With Clean-Connect™ technology the fifth wheel no longer requires grease to lubricate between the top plate surface and the trailer coupling plate. This eliminates the labor costs, materials and downtime associated with greasing the top plate surface. Some restrictions may apply please see LT-076 application guide on website for details.



#### No-Slack® H7 Heavy Duty Series

Up to 180,000 lbs gross combination weight (GCW) if used on PMH, PMX, HDI or HDS 68,500 lbs vertical load if used on AWB; 70,000 lbs vertical load if used on PMH, PMX, HDS

The H7 Series offers all the benefits of No-Slack® technology in a steel reinforced cast housing. This rugged workhorse is rated for standard to severe duty applications with a Gross Combination Weight (GCW) that can exceed 140,000 lbs. (63,500 kgs). Some restrictions may apply please see LT-076 application guide on website for details. The H7 is available on the new no-tilt fifth wheel assemblies to accommodate frameless dump applications.



### No-Slack® NT/6000/7000/7000CC

### No-Slack® Top Plate Kits

**26**)

Clean Connect plates can only be used with the 7000CC fifth wheel top plate.

### Repair

Repair kit (KIT-RPR-6000L or R)			
Item	Description	Qty.	
6	Bumper spring	1	
7	Handle spring	1	
17	Timer spring	1	
21	Step jaw	1	
22	Wedge	1	
10	Bushing, 7/16"	1	
15	Bushing, 5/16"	1	
19	Bushing, 1 1/4"	1	
12	Hex lock nut, 1/2" - 13	3	

Spring kit (KIT-SPRING)*	
6 Bumper spring	1
Mandle spring	1
① Timer spring	1

## Wedge-stop rod kit (KIT-ROD-1108)\* ① Wedge-stop rod nut 1 ② Flat washer, 5/8" I.D. 2 ③ Wedge-stop rod spring 1 ④ Wedge-stop rod 1 ⑤ Cotter pin, 3/16" x 1" 1

### Secondary lock kit (KIT-LAT-6000L)

		•
7	Handle spring	1
8	Hex head bolt, 1/2" - 13	1
9	Flat washer, 1/2" I.D.	2
10	Bushing, 7/16"	1
11	Secondary lock	1
12	Hex lock nut, 1/2" - 13	1
<b>⑤</b>	Cotter pin, 3/16" x 1"	1

### Pull handle kit (KIT-PUL-6000L or R)

	,
Pull handle	1
Flat washer, 1/2" I.D.	1
Cotter pin, 3/16" x 1"	1
	Pull handle Flat washer, 1/2" I.D.

### **Bumper kit (KIT-BPR-6000L)**

12	Hex lock nut, 1/2" - 13	1
14)	Flat washer, 1/2" I.D.	2
15	Bushing	1
8	Hex head bolt, 1/2" - 13	1
16	Bumper	1
<b>6</b>	Bumper spring	1

### Timer kit (KIT-TMR-6000L)

17	Timer spring	1
18	Timer	1
(12) (5)	Hex lock nut, 1/2" - 13	1
<b>5</b>	Hair pin cotter	1

### Onerating handle kit (KIT-OPR-6000)\*

upera	ting nangie kit (KII-UPI	K-6UUU)
10	Bushing, 7/16"	1
15	Bushing, 5/16"	1
19	Bushing, 1 1/4"	1
12	Hex lock nut, 1/2" - 13	3
9	Flat washer, 1/2" I.D.	2
8	Hex head bolt, 1/2" - 13	1
20	Operating handle	1
<u>5</u>	Hair pin cotter	1

<sup>\*</sup>Works for driver and passenger side models.

### Rebuild

For pin and bushing kits see page 22.

3 2 1

### Part number: KIT-RX-67NTL

Major rebuild kit for **left side** (driver) handle release NT/6000/7000/7000CC.

Kit does not include bracket pins, bushings or Clean Connect plate kits.

### Part number: KIT-RX-67NTR

Major rebuild kit for right side (passenger) handle release NT/6000/7000/7000CC.

Kit does not include bracket pins, bushings or Clean Connect plate kits.

#### 7000CC Options

	-	
Clean Item	Connect plate kits Description	( <b>7000CC)</b> Qty.
(CCR-	PLATES-R)	
23	Right CC plate	1
<b>25</b>	Flat washer	7
26	Hex lock nut	7
(CCR-	PLATES-L)	
24)	Left CC plate	1
25	Flat washer	7
<b>26</b>	Hex lock nut	7

### Replace

Replace or upgrade your fifth wheel top plate.



**SLTPL7000** (Driver side) **AATPL7000** (Air Actuated)

9

**(5)** 

#### No-Slack® 7000 Cast

Rated for moderate duty on both on-highway and off-highway applications



**SLTPL6000** (Driver side) **AATPL6000** (Air Actuated)

### No-Slack® 6000 Stamped Steel

Rated for standard to moderate duty on-highway



**SLTPL7000CC** (Driver side) **AATPL7000CC** (Air Actuated)

#### No-Slack® 7000CC Clean Connect Cast

Rated for moderate duty for on-highway applications

NT top plates have been discontinued, however, repair kits are still available.

For replacement, order 6000 assemblies with proper mount for your application.

For pin and bushing kits see pages 22.



### No-Slack® NT/6000/7000/7000CC

### No-Slack® Top Plate Kits

### Repair

### Repair kit (Driver side: KIT-RPR-6000L, Passenger side: KIT-RPR-6000R)



Item	Qty.
Bumper spring	1
Handle spring	1
Timer spring	1
Step jaw	1
Wedge	1
Bushing, 7/16"	1
Bushing, 5/16"	1
Bushing, 1 1/4"	1
Hex lock nut, 1/2" - 13	3

### Secondary lock kit (KIT-LAT-6000L)



Item	Qty.
Handle spring	1
Hex head bolt, 1/2" - 13	1
Flat washer, 1/2" I.D.	2
Bushing, 7/16"	1
Secondary lock	1
Hex lock nut, 1/2" - 13	1
Cotter pin, 3/16" x 1"	1

### Pull handle kit (Driver side: KIT-PUL-6000L, Passenger side: KIT-RPR-6000R)



Item	Qty.
Pull handle	1
Flat washer, 1/2" I.D.	1
Cotter pin, 3/16" x 1"	1

see page 7.

Timer kit (KIT-TMR-6000L)



Item	Qty.
Timer spring	1
Timer	1
Hex lock nut, 1/2" - 13	1
Hair pin cotter	1

### Air actuated kit Part number:

### KIT-AA-6000L

Description Qu	anti
1 Air Cylinder with valve	1
2 Springs	2
3 Clevis Pin 1/2" x 1"	1
4 Flat Washer 1/2"	2
5 Cotter Pin 5/32"	2
6 Quick Connect Valve	1



### Wedge-stop rod kit (KIT-ROD-1108)



Item	Qty.
Wedge-stop rod nut	1
Flat washer, 5/8" I.D.	2
Wedge-stop rod spring	1
Wedge-stop rod	1
Cotter pin, 3/16" x 1"	1

### **Spring kit (KIT-SPRING)**



Item	Qty.
Bumper/handle spring	2
Timer spring	1

### **Bumper kit (KIT-BPR-6000L)**



Item	Qty.
Hex lock nut, 1/2" - 13	1
Flat washer, 1/2" I.D.	2
Bushing	1
Hex head bolt, 1/2" - 13	1
Bumper	1
Bumper spring	1

### **Operating handle kit (KIT-OPR-6000)**



Item	Qty.
Bushing, 7/16"	1
Bushing, 5/16"	1
Bushing, 1 1/4"	1
Hex lock nut, 1/2" - 13	3
Flat washer, 1/2" I.D.	2
Hex head bolt, 1/2" - 13	1
Operating handle	1
Hair pin cotter	1



After a rebuild don't forget to properly adjust your fifth wheel. See page 26.

### Part number: **KITKPT**

Test kingpin is an excellent tool for jaw and wedge adjustment (see page 26).

### No-Slack® H7 Heavy Duty Series No-Slack® Top Plate Kits

### Repair

Repai Item	ir kit (KIT-RPR-6000L)  Description	Qty.
6	Bumper spring	1
7	Handle spring	1
17	Timer spring	1
21)	Step jaw	1
22	Wedge	1
10	Bushing, 7/16"	1
15	Bushing, 5/16"	1
19	Bushing, 1 1/4"	1
12	Hex lock nut, 1/2" - 13	3

### Spring kit (KIT-SPRING)

6	Bumper spring	1
7	Handle spring	1
17	Timer spring	1

### Wedge-stop rod kit (KIT-ROD-1108)

1	Wedge-stop rod nut	1
2	Flat washer, 5/8" I.D.	2
3	Wedge-stop rod spring	1
4	Wedge-stop rod	1
<b>5</b>	Cotter pin, 3/16" x 1"	1

#### Secondary lock kit (KIT-LAT-6000L)

7	Handle spring	1
8	Hex head bolt, 1/2" - 13	1
9	Flat washer, 1/2" I.D.	2
10	Bushing, 7/16"	1
11	Secondary lock	1
12	Hex lock nut, 1/2" - 13	1
<b>5</b>	Cotter pin, 3/16" x 1"	1

### **Pull handle kit (KITPULH7)**

13	Heavy Duty Pull Handle	1
12	Hex lock nut, 1/2" - 13	1

### **Bumper kit (KIT-BPR-6000L)**

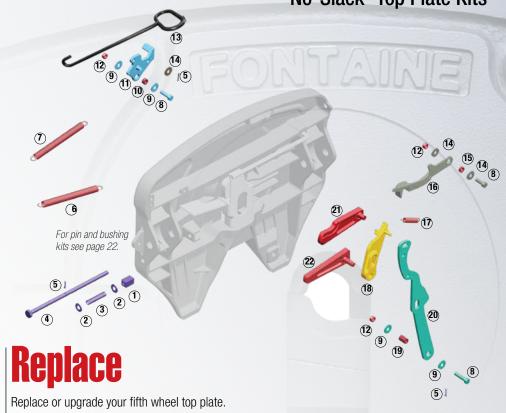
(12)	Hex lock nut, 1/2" - 13	1
<b>14</b> )	Flat washer, 1/2" I.D.	2
<b>15</b>	Bushing	1
8	Hex head bolt, 1/2" - 13	1
16	Bumper	1
6	Bumper spring	1

#### Timer kit (KIT-TMR-6000L)

17	Timer spring	1
18)	Timer	1
<b>12</b> (5)	Hex lock nut, 1/2" - 13	1
<b>5</b>	Hair pin cotter	1

### **Operating handle kit (KITOPRH7)**

10	Bushing, 7/16"	1
15	Bushing, 5/16"	1
19	Bushing, 9/16"	1
12	Hex lock nut, 1/2" - 13	3
9	Flat washer, 1/2" I.D.	2
8	Hex head bolt, 1/2" - 13	1
20	Operating Handle	1
<u>(5)</u>	Hair pin cotter	1





**SLTPLH7** (Driver side)

### No-Slack® H7 Heavy Duty Steel reinforced cast housing

Rated for extra heavy-duty to severe-duty in both on-highway and off-highway applications. It's also available as a blocked fifth wheel to accommodate frameless dump applications.

H7 is the recommended replacement for H5092 and X5092

H7 Repair Kits With the exception of the two kits below, H7 uses same kits as No-Slack on page 6.

Operating handle kit (KITOPRH7)



Item	Qty.
Bushing, 7/16"	1
Bushing, 5/16"	1
Bushing, 9/16"	1
Hex lock nut, 1/2" - 13	3
Flat washer, 1/2" I.D.	2
Hex head bolt, 1/2" - 13	1
<b>Heavy Duty Operating Handle</b>	1
Hair pin cotter	1

### **Pull handle kit (KITPULH7)**

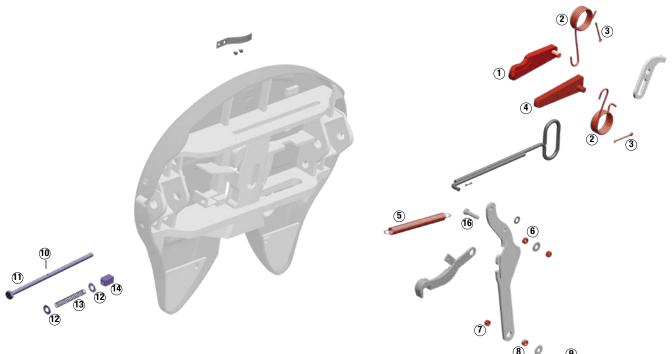


Item	Qty.
<b>Heavy Duty Pull Handle</b>	1
Hex lock nut, 1/2" - 13	1





### No-Slack® H/X5092 Heavy Duty Series No-Slack® Top Plate Kits



### Repair

# Repair kit (KIT-RPR-5092L or R) Item Description ① Step jaw ② Jaw and wedge spring ③ Cotter pin, 1/4" x 3" ② Wedge ⑤ Bumper spring ⑥ Bushing, 5/16" ① Hex lock nut, 1/2" - 13 ⑥ Bushing, 7/16" ① Hex lock nut, 1/2" - 13



### Rebuild

### Part number: KIT-RX-5092L

Major rebuild kit for left side (driver) handle release H5092 and X5092 top plates.

Kit does not include bracket pins, bushings.

- Multiple kits combined in one saves you money
- Parts are arranged in the sequence you need them
- Complete instructions and link to video to make rebuild easy
- Reduce inventory
- Keep all the benefits of No-Slack® technology

### Replace



**SLTPLH7** (Driver side)

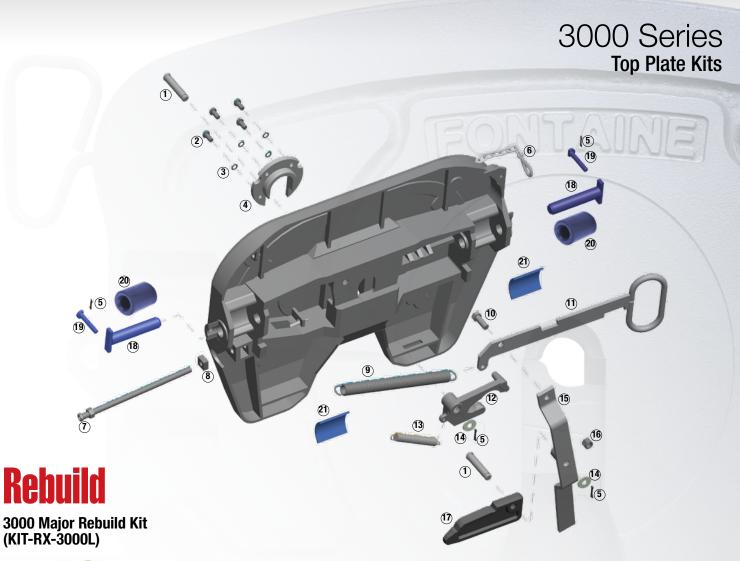
### No-Slack® H7 Heavy Duty Steel reinforced cast housing

Rated for extra heavy-duty to severe-duty in both on-highway and off-highway applications. It's also available as a blocked fifth wheel to accommodate frameless dump applications.

H7 is the recommended replacement for H5092 and X5092

- Excellent replacement for H5092 and X5092 fifth wheel top plates
- Mounts on existing H5092/X5092 slides and brackets
- 62,500 lbs to 70,000 lbs vertical load
- 150,000 lbs to 200,00 lbs drawbar pull
- Improved No-Slack® locking mechanism

H5092 and X5092 top plates have been discontinued, however, parts are still available





Item ①	<b>Description</b> Pivot Pin	Qty. 2
② ③ ④	Hex Socket Button Head Screw, M12X25MM	4
3	Flat Washer, M12	4
4	Wear Ring	1
<b>5</b>	Cotter Pin	2
<b>6</b>	Security Clip	1
5 6 7 8 9 10 11 12 13 14 15	Adjustment Rod	1
8	Adjustment Rod Nut, M16 Square	1
9	Main Spring	1
10	Hex Head Bolt, M16 X 40MM	1
11	Pull Handle	1
12	Rotating Locking Jaw	1
13	Jaw Spring	1
14	Washer, 3/4"	2
15	Operating Handle	1
16	Nylok Nut, M16	1
17	Locking Wedge	1

### Replace

3000 and NT top plates have been discontinued, however, repair kits are still available.

For replacement, order 6000 assemblies with proper mount for your application.

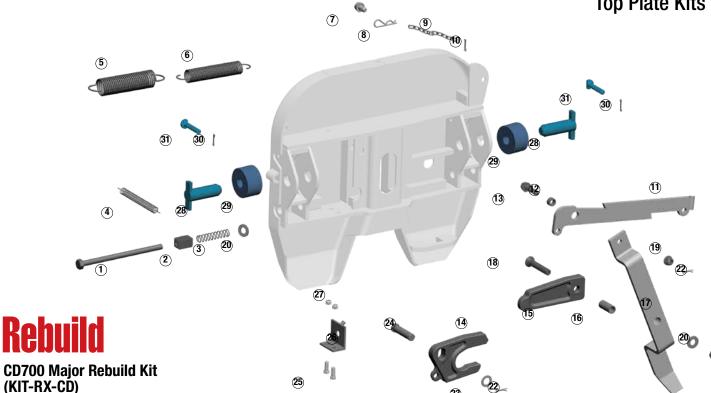
### Pin and Bushing Kit (KIT-PIN-3000)

Item	Description	Qty.
<b>(5)</b>	Cotter pin	2
<b>21</b> )	Bracket liners	2
(18)	Bracket pin	2
(19)	Bracket retainer pin	2
<u>20</u>	1-piece bushing	2





### CD700 Series Custom Duty Top Plate Kits



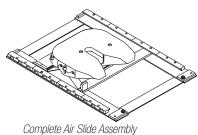


	* P & 4.0.	
	Description	Quantity
1	Wedge-stop rod	1
2	Wedge-stop rod nut	1
3	Wedge-stop rod spring	1
4	Jaw spring	1
<b>(5</b> )	Pull handle spring 6.7" x 1.8"	1
<b>6</b>	Pull handle spring 6.75" x 1.35"	1
7	Handle lock pin	1
8	Hairpin cotter	1
9	Chain	1
10	Cotter pin, 3/16" x 1"	1
11	Pull handle	1
12	Bushing, 7/16"	1
13	Hex head flanged bolt, nut	1
14)	Jaw	1
15	Wedge	1
16	Bushing	1
17	Operating handle	1
18	Flat head socket, 5/8"-11 x 3-1/2"	1
19	Flanged Hex Locknut 1/2" - 13	1
20	Flat washer, 5/8", plain	1
21)	Hex lock nut, 5/8" -11, grade "B"	1
22	Cotter pin, 5/32" x 1"	2
23	Flat washer 3/4", plain	1
24	Clevis pin, 3/4" x 3"	1
25	Flat head bolt, 5/8-11 x 3-1/2"	2
26	Rod guide	1
27)	Wedge-stop rod Wedge-stop rod nut Wedge-stop rod spring Jaw spring Pull handle spring 6.7" x 1.8" Pull handle spring 6.75" x 1.35" Handle lock pin Hairpin cotter Chain Cotter pin, 3/16" x 1" Pull handle Bushing, 7/16" Hex head flanged bolt, nut Jaw Wedge Bushing Operating handle Flat head socket, 5/8"-11 x 3-1/2" Flanged Hex Locknut 1/2" - 13 Flat washer, 5/8", plain Hex lock nut, 5/8" -11, grade "B" Cotter pin, 5/32" x 1" Flat washer 3/4", plain Clevis pin, 3/4" x 3" Flat head bolt, 5/8-11 x 3-1/2" Rod guide Hex lock nut, 3/8"-16	2

### Replace



SLTPLCD700-D5 (Driver side release)



### CD7AWB675024

6 3/4" height 24-inch slide travel

Complete Stationary Assembly

### SLCD7FM5750

Stationary 5 3/4" inch height Weld on option"

Pin an	d Bushing Ki	it (KIT-CD-PIN-224)
	B	A

	Doodiiption	quaire
28	Bracket pin	2
29	Bracket bushing	2
30	Cotter pin, 3/16" x 1"	2
31)	Bracket retainer pin	2

### **Custom Duty Service Parts**

#### Stationary mount components

BKTCD . . . . . (Pair) Bracket for the SLCD7FM5750

#### Slide mount components for AWB

CDBKTAWB6PT... CD air slide bracket 6.75" height

CDSLR24B . . . . . 24" CD side rail CYL-COMP . . . . . AWB air cylinder KITRPRAWB . . . . Locking wedge (pair)



### Complete Fifth Wheel Assemblies

### **Slides**

### No-Slack® 6NWB



**6000** 50,000 lbs vertical load Up to 95,000 lbs GCW

Part Number	Fifth Wheel Height	Slide Length	Weight
<b>SL</b> 6NWB675012	6-3/4"	12"	372 lbs
<b>SL</b> 6NWB675024	6-3/4"	24"	393 lbs
<b>SL</b> 6NWB775012	7-3/4"	12"	378 lbs
<b>SL</b> 6NWB775024	7-3/4	24"	399 lbs
<b>SL</b> 6NWB875012	8-3/4"	12"	383 lbs
<b>SL</b> 6NWB875024	0-3/4	24"	404 lbs

### **No-Slack® LWB**







**6000** 50,000 lbs vertical load Up to 95,000 lbs

GCW

**7000** 55,000 lbs vertical load Up to 140,000 lbs

ĞCW

7000CC Clean Connect 55,000 lbs vertical load

Up to 140,000 lbs GCW

6000 LWB Part Number	7000 LWB Part Number (Add 36 lbs)	7000CC LWB Part Number (Add 39 lbs)	Fifth Wheel Height	Slide Length	6000 Weight
<b>SL</b> 6LWB675012	<b>SL</b> 7LWB675012	<b>SL</b> CLWB675012		12"	402 lbs
<b>SL</b> 6LWB675016	<b>SL</b> 7LWB675016	<b>SL</b> CLWB675016		16"	416 lbs
<b>SL</b> 6LWB675024	<b>SL</b> 7LWB675024	<b>SL</b> CLWB675024	6-3/4"	24"	422 lbs
<b>SL</b> 6LWB675036	<b>SL</b> 7LWB675036	<b>SL</b> CLWB675036		36"	450 lbs
<b>SL</b> 6LWB675048	<b>SL</b> 7LWB675048	<b>SL</b> CLWB675048		48"	472 lbs
<b>SL</b> 6LWB725012	<b>SL</b> 7LWB725012	<b>SL</b> CLWB725012		12"	405 lbs
<b>SL</b> 6LWB725016	<b>SL</b> 7LWB725016	<b>SL</b> CLWB725016		16"	419 lbs
<b>SL</b> 6LWB725024	<b>SL</b> 7LWB725024	<b>SL</b> CLWB725024	7-1/4"	24"	425 lbs
<b>SL</b> 6LWB725036	<b>SL</b> 7LWB725036	<b>SL</b> CLWB725036		36"	453 lbs
<b>SL</b> 6LWB725048	<b>SL</b> 7LWB725048	<b>SL</b> CLWB725048		48"	475 lbs
<b>SL</b> 6LWB825012	<b>SL</b> 7LWB825012	<b>SL</b> CLWB825012		12"	410 lbs
<b>SL</b> 6LWB825016	<b>SL</b> 7LWB825016	<b>SL</b> CLWB825016		16"	424 lbs
<b>SL</b> 6LWB825024	<b>SL</b> 7LWB825024	<b>SL</b> CLWB825024	8-1/4"	' 24"	430 lbs
<b>SL</b> 6LWB825036	<b>SL</b> 7LWB825036	<b>SL</b> CLWB825036		36"	458 lbs
<b>SL</b> 6LWB825048	<b>SL</b> 7LWB825048	<b>SL</b> CLWB825048		48"	480 lbs
<b>SL</b> 6LWB925012	<b>SL</b> 7LWB925012	<b>SL</b> CLWB925012		12"	415 lbs
<b>SL</b> 6LWB925016	<b>SL</b> 7LWB925016	<b>SL</b> CLWB925016		16"	429 lbs
<b>SL</b> 6LWB925024	<b>SL</b> 7LWB925024	<b>SL</b> CLWB925024	9-1/4"	24"	435 lbs
<b>SL</b> 6LWB925036	<b>SL</b> 7LWB925036	<b>SL</b> CLWB925036		36"	463 lbs
<b>SL</b> 6LWB925048	<b>SL</b> 7LWB925048	<b>SL</b> CLWB925048		48"	485 lbs
<b>SL</b> 6LWB1025012	<b>SL</b> 7LWB1025012	<b>SL</b> CLWB1025012		12"	420 lbs
<b>SL</b> 6LWB1025016	<b>SL</b> 7LWB1025016	<b>SL</b> CLWB1025016		16"	434 lbs
<b>SL</b> 6LWB1025024	<b>SL</b> 7LWB1025024	<b>SL</b> CLWB1025024	10-1/4"	24"	440 lbs
<b>SL</b> 6LWB1025036	<b>SL</b> 7LWB1025036	<b>SL</b> CLWB1025036		36"	468 lbs
<b>SL</b> 6LWB1025048	<b>SL</b> 7LWB1025048	<b>SL</b> CLWB1025048		48"	490 lbs

### **Slides (Continued)**

### **No-Slack® HDS No-Tilt Ready**



**7000** 55,000 lbs vertical load

**H7** 70,000 lbs vertical load

Up to Up to 140,000 lbs GCW 180,000 lbs GCW

7000 HDS Part Number	H7 HDS Part Number (Add 70 lbs)	Fifth Wheel Height	Slide Length	7000 Weight
SL <b>7</b> HDS700012	SL <b>H7</b> HDS700012	7"		492
SL <b>7</b> HDS800012	SL <b>H7</b> HDS800012	8"	12"	499
SL <b>7</b> HDS900012	SL <b>H7</b> HDS900012	9"	12	508
SL <b>7</b> HDS100012	SL <b>H7</b> HDS100012	10"		518
SL <b>7</b> HDS700024	SL <b>H7</b> HDS700024	7"		514
SL <b>7</b> HDS800024	SL <b>H7</b> HDS800024	8"	24"	522
SL <b>7</b> HDS900024	SL <b>H7</b> HDS900024	9"		531
SL <b>7</b> HDS100024	SL <b>H7</b> HDS100024	10"		540
SL <b>7</b> HDS700036	SL <b>H7</b> HDS700036	7"		544
SL <b>7</b> HDS800036	SL <b>H7</b> HDS800036	8"	36"	552
SL <b>7</b> HDS900036	SL <b>H7</b> HDS900036	9"	30	561
SL <b>7</b> HDS100036	SL <b>H7</b> HDS100036	10"		570
SL <b>7</b> HDS700048	SL <b>H7</b> HDS700048	7"		573
SL <b>7</b> HDS800048	SL <b>H7</b> HDS800048	8"	4011	581
SL <b>7</b> HDS900048	SL <b>H7</b> HDS900048	9"	48"	590
SL <b>7</b> HDS100048	SL <b>H7</b> HDS100048	10"		600
SL <b>7</b> HDS700060	SL <b>H7</b> HDS700060	7"		595
SL <b>7</b> HDS800060	SL <b>H7</b> HDS800060	8"	COII	603
SL <b>7</b> HDS900060	SL <b>H7</b> HDS900060	9"	60"	612
SL <b>7</b> HDS100060	SL <b>H7</b> HDS100060	10"		622
SL <b>7</b> HDS700072	SL <b>H7</b> HDS700072	7"	1	618
SL <b>7</b> HDS800072	SL <b>H7</b> HDS800072	8"	70"	626
SL <b>7</b> HDS900072	SL <b>H7</b> HDS900072	9"	72"	635
SL <b>7</b> HDS100072	SL <b>H7</b> HDS100072	10"		645

**No-Tilt:** To order with no-tilt hardware installed add **N** after fifth wheel code. Example: SL7**N**HDS800012. No-tilt hardware adds 8 lbs to assembly.



Aftermarket No-Tilt Kit. HDS mounts can be converted to no-tilt fifth wheels by ordering easy to install kit (part number KIT-NO-TILT). Same kit works for HDS, HDI, PMH or PMX mounts.

No-tilt mount kits are not available for 7" height fifth wheels.



Simply disengage the four stops to switch from a No-Tilt to a rocking fifth wheel. Quick. Easy. NO TOOLS.





Complete Fifth Wheel Assemblies

### **Slides (Continued)**

### **No-Slack® H7AWB**



H7 62,500 pounds vertical load 150,000 pounds drivebar pull

H7 AWB Part Number	Fifth Wheel Height	Slide Length	Weight
<b>SL</b> H7AWB775012		12"	557 lbs
<b>SL</b> H7AWB775016		16"	564 lbs
<b>SL</b> H7AWB775024	7-3/4"	24"	572 lbs
<b>SL</b> H7AWB775036		36"	591 lbs
<b>SL</b> H7AWB775048		48"	626 lbs
<b>SL</b> H7AWB875012		12"	563 lbs
<b>SL</b> H7AWB875016		16"	570 lbs
<b>SL</b> H7AWB875024	8-3/4"	24"	578 lbs
<b>SL</b> H7AWB875036		36"	597 lbs
<b>SL</b> H7AWB875048		48"	632 lbs
<b>SL</b> H7AWB975012		12"	569 lbs
<b>SL</b> H7AWB975016		16"	576 lbs
<b>SL</b> H7AWB975024	9-3/4"	24"	584 lbs
<b>SL</b> H7AWB975036		36"	603 lbs
<b>SL</b> H7AWB975048		48"	638 lbs
<b>SL</b> H7AWB1075012		12"	589 lbs
<b>SL</b> H7AWB1075016		16"	596 lbs
<b>SL</b> H7AWB1075024	10-3/4"	24"	604 lbs
<b>SL</b> H7AWB1075036		36"	623 lbs
<b>SL</b> H7AWB1075048		48"	658 lbs

### **Plate Mounts**

### No-Slack® PML



7000



50,000 pounds 55,000 pounds 55,000 pounds vertical load

vertical load

vertical load

6000 PML Part Number	7000 PML Part Number (Add 39 lbs)	7000CC PML Part Number (Add 42 lbs)	Fifth Wheel Height	6000 Weight
<b>SL</b> 6PML6250	<b>SL</b> 7PML6250	SLCPML6250	6-1/4"	279 lbs
<b>SL</b> 6PML7250	<b>SL</b> 7PML7250	SLCPML7250	7-1/4"	286 lbs
<b>SL</b> 6PML8250	<b>SL</b> 7PML8250	SLCPML8250	8-1/4"	294 lbs
<b>SL</b> 6PML9250	<b>SL</b> 7PML9250	SLCPML9250	9-1/4"	299 lbs
<b>SL</b> 6PML10250	<b>SL</b> 7PML10250	SLCPML10250	10-1/4"	325 lbs

### No-Slack® H7 PS5



70,000 pounds vertical load 200,000 pounds drivebar pull

H7 PS5 Part Number	Fifth Wheel Height	Weight
<b>SL</b> H7PS58375	8-3/8"	500 lbs
<b>SL</b> H7PS59375	9-3/8"	504 lbs
<b>SL</b> H7PS510375	10-3/8"	508 lbs
<b>SL</b> H7PS511375	11-3/8"	526 lbs

### **Plate Mounts (Continued)**

### No-Slack® PMH and PMX



70,000 pounds vertical load 200,000 pounds drivebar pull

H7PMH 39<sup>1</sup>/2" wide (37<sup>1</sup>/4" bolt centers)

### **PMH Standard adjustable** stationary plate

Part Number	Fifth Wheel Height	Weight
<b>SL</b> H7PMH7500	7-1/2"	459 lbs
<b>SL</b> H7PMH8500	8-1/2"	465 lbs
<b>SL</b> H7PMH9500	9-1/2"	472 lbs



70,000 pounds vertical load 200,000 pounds drivebar pull

**H7PMX** 40<sup>1</sup>/<sub>2</sub>" wide (38" bolt centers)

### **PMX Standard adjustable** stationary plate

Part Number	Fifth Wheel Height	Weight
<b>SL</b> H7PMX7500	7-1/2"	464 lbs
<b>SL</b> H7PMX8500	8-1/2"	470 lbs
<b>SL</b> H7PMX9500	9-1/2"	477 lbs

No-Tilt: To order with no-tilt hardware installed add N after fifth wheel code. Example: SL7NHDS800012. No-tilt hardware adds 8 lbs to assembly.



Aftermarket No-Tilt Kit. HDS mounts can be converted to no-tilt fifth wheels by ordering easy to install kit (part number KIT-NO-TILT). Same kit works for HDS, HDI, PMH or PMX mounts.

No-tilt mount kits are not available for 7" height fifth wheels.



Simply disengage the four stops to switch from a No-Tilt to a rocking fifth wheel. Quick. Easy. NO TOOLS.

### **Fixed Mount**

### **No-Slack® FMA**



55,000 pounds vertical load

vertical load

Fifth Wheel Height	Weight
6-3/8	329 lbs
7-3/8	337 lbs
8-3/8	345 lbs
	Wheel Height 6-3/8 7-3/8

### No-Slack® BSL



50,000 pounds 55,000 pounds vertical load

7000CC Clean Connect 55,000 pounds vertical load

6000 BSL Part Number	7000 BSL Part Number (Add 39 lbs)	7000CC BSL Part Number (Add 42 lbs)	Fifth Wheel Height	6000 Weight
<b>SL</b> 6BSL5375	<b>SL</b> 7BSL5375	<b>SL</b> CBSL5375	5-3/8"	226 lbs
<b>SL</b> 6BSL5875	<b>SL</b> 7BSL5875	<b>SL</b> CBSL5875	5-7/8"	228 lbs
<b>SL</b> 6BSL6875	<b>SL</b> 7BSL6875	SLCBSL6875	6-7/8"	233 lbs
<b>SL</b> 6BSL7875	<b>SL</b> 7BSL7875	<b>SL</b> CBSL7875	7-7/8"	239 lbs
<b>SL</b> 6BSL8875	<b>SL</b> 7BSL8875	SLCBSL8875	8-7/8"	246 lbs
<b>SL</b> 6BSL9875	<b>SL</b> 7BSL9875	SLCBSL9875	9-7/8"	253 lbs

### NWB Light Weight Standard duty air slide bracket and rails

### Repair

### **Bracket pin kit (KIT-PIN-LLB)**

Item	Description	Qty.
Lower	bracket bushing	2
Upper	bracket bushing	2
Bracke	et pin	2
Bracke	et retainer pin	2
Cotter	pin	2
Bracke	et liner	2
	The second secon	




### **Bushing kit (BSH-LLB)**

Lower bracket bushing Upper bracket bushing **Bracket liner** 



### **Repair kit (KITRPRNWB)**

1	1/2" x 1-3/4" screw	2
2	Spacer bushing	2
3	1/2" washer	2
4	1/2" hex lock nut	2
7	Spring	2
<b>6</b>	Locking wedge	2



### Rebuild

### Rebuild kit (KITRXNWB)

Item Description	Qty.
1) 1/2" x 1-3/4" screw	4
② Spacer bushing	6
3 1/2" washer	4
4 1/2" hex lock nut	6
5 1/2" x 1-1/2" hex bolt	2
6 Locking wedge	2
Spring	2
8 Linkage	2
Composite Air Cylinder	1



Mounting bolt kit (KIT-BOLT-24)
Kit includes mounting
hardware you need to
install any Fontaine 12"
or 24" inch sliding mount
to the truster outboard to the trucks outboard Quantity 20 angles (includes 20 Grade 8 bolts with matching locknuts and 40 hardened washers).

### Replace

### Cylinder kit (CYLNWB)

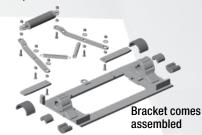
**(2)** 

15

Item	Description	Qty.
2	Spacer bushing	2
4	1/2" 13 Grade C hex lock nut	2
<b>5</b>	1/2" x 1-1/2" hex bolt	2
9	Composite Air Cylinder	1
	9	
	5	

Air slide bracket Part Number	Mounted Height*
BKTNWB6PT	6-3/4"
BKTNWB7PT	7-3/4"
BKTNWB8PT	8-3/4"

\*Height is measured from top of truck frame to top of fifth wheel



Slide rails Part Number	Slide Travel	Overall Length
SLRNWB-12	12"	31"
SLRNWB-24	24"	43"







### LWB Light Weight Standard duty air slide bracket and rails

### Repair

#### **Bracket pin kit (KIT-PIN-LLB)** Description Qty. Lower bracket bushing 2 Upper bracket bushing 2 2 2 2 Bracket pin

Bracket retainer pin Cotter pin Bracket liner



### **Bushing kit (BSH-LLB)**

Lower bracket bushing Upper bracket bushing **Bracket liner** 

2 2 2



#### Air cylinder kit (CYLLWB)

1 Hex head bolt, 1/2"-13 x 1-1/2"	2
② Hex nut, lock 1/2"-13	2
3 Spacer bushing	2
4 NWB/LWB air cylinder	1
(5) I WR/AFM double bend linkage	2



### Rebuild

### **Rebuild kit (KITRPRLWB)**

① Extension spring, pull bar	2
2 LWB/AFM flat slide linkage	2
3 RH LWB 2" AFM wedge	1
4 LH LWB 2" AFM wedge	1
5 Flat head screw 1/2-13 x 1-3/4",	2
6 Washer, 1/2" type A plain	2
7 Spacer bushing	2
8 Hex lock nut, 1/2-13	2



#### For more information **See TB-067**



#### **KITRPRLWB & CYLLWB Installation Guide**

www.fifthwheel.com/pdfs/ technicalbulletins/TB-067.pdf

Mounting bolt kit (KIT-BOLT-24)
Kit includes mounting hardware you need to install any Fontaine 12", 16" or 24" inch sliding mount to the trucks outboard angles (includes 20 Grade 8 bolts with matching locknuts and 40 hardened washers).

### **Replace**

### Replacement kit (KITRXLWB)

Item Description	Qty.
1) Hex head bolt, 1/2"-13 x 1-1/2"	2
② Flat head screw, 1/2"-13 x 1-3/4"	4
③ Washer, 1/2" type A plain	4
Spacer bushing	6
5 Extension spring	2
6 Hex nut, lock 1/2"-13	6
T Locking wedge, left	1
8 Locking wedge, right	1
9 LWB slide bracket linkage	2
NWB/LWB air cylinder	1



Air slide bracket Part Number	Mounted Height
BKTLWB6PT	6-3/4"
BKTLWB7PT	7-1/4"
BKTLWB8PT	8-1/4"
BKTLWB9PT	9-1/4"
BKTLWB10PT	10-1/4"

\*Height is measured from top of truck frame to top of fifth wheel



**Bracket comes** assembled

<b>Slide rails</b> Part Number	Slide Travel	Overall Length
SLRLWB-12	12"	33"
SLRLWB-16	16"	39"
SLRLWB-24	24"	45"
SLRLWB-36	36"	57"
SLRLWB-48	48"	69"
	la.	





### LWO Light Weight Standard duty air slide bracket and rails

### Repair

For No-Slack NT (UNT) Series Top Plate Models

### **Bracket pin kit (KIT-PIN-UNT)**

Item	Qty.
1-piece bushing	2
Bracket pin	2
Bracket retainer pin	2
Cotter pin	2
Bracket Liner	2



For 3000 Series Top Plate Models

### Bracket pin kit (KIT-PIN-3000)

Item	Qty.
Bracket liners	2
1-piece bushing	2
Bracket pin	2
Bracket retainer pin	2
Cotter pin	2



### Rebuild

### Cylinder kit (KITRXLWO)

tem Description	Qty.
1) Composite Air Cylinder	1
2 LWO slide wedges	2
3 Hex head bolt, 1/2"- 13 x 1"	2
4 Hex head bolt, 3/8"- 16 x 1 1/4"	2
(5) Bushing	2
6 Hex locknut, 3/8"- 16	2
7 Flat washer 1/2"	2



### Replace

6000 and 7000 series top plates do not fit this slide bracket

3000 and NT top plates have been discontinued, however, repair kits are still available.

For replacement, order 6000 assemblies with proper mount for your application.





### Standard duty air slide bracket and rails



#### Bracket pin kit (KIT-PIN-LLB) Item Description Qty. 2 Lower bracket bushing Upper bracket bushing 2 Bracket pin 2 2 2 Bracket retainer pin Cotter pin **Bracket liner**



Repair kit (KITRPRATB)	
③ Flat head socket, 1/2" -13 x 2"	2
5 Hex jam nut, 1/2" -13, NY	2
Tlat washer, 1/2" Type A, .132	2
8 Spacer bushing	2
13 Locking wedge, slide assembly	2
Locking member spring	2
<b>14 14 (5)</b>	
(3)	
3	

13 (3)

Cylinder kit (CYL-COMP)	
Item Description	Qty.
10 Composite Air Cylinder	1
4 Flat head socket, 1/2" -13 x 1-1/2", grade 5	1
14 Flat washer, 1/2" I.D., 1-3/8" O.D., plain	2
12 Hex lock nut, 1/2" -13, grade "C"	2
15 Bushing, 7/16"	2
(12) (14) (15) (15) (13)	
Reuse Hex	

Rebuild kit (KITRXATB)	
Item Description	Qty.
<ol> <li>Spacer bushing</li> </ol>	2
1 Spacer bushing 2 Flat head socket, 1/2" -13 x 1-1/2" 3 Flat head socket, 1/2" -13 x 2" 4 Hex head bolt, 1/2" -13 x 1" 5 Hex jam nut, 1/2" -13, NY 6 Hex lock nut, 1/2" -13, grade "C" 7 Flat washer, 1/2" Type A, .132 8 Spacer bushing 9 Pull bar, slide bracket 10 Pull bar, slide bracket 11 Latching lever 12 Composite Air Cylinder 13 Locking wedge, slide assembly	2 2
③ Flat head socket, 1/2" -13 x 2"	3 2 5
4 Hex head bolt, 1/2" -13 x 1"	2
(5) Hex jam nut, 1/2" -13, NY	5
6 Hex lock nut, 1/2" -13, grade "C"	2
7 Flat washer, 1/2" Type A, .132	8
8 Spacer bushing	5
9 Pull bar, slide bracket	1
10 Pull Dar, Slide Dracket	1
1) Latening lever	1 1
(3) Locking wedge, slide assembly	ا 2
<ul> <li>Locking wedge, slide assembly</li> <li>Locking member spring</li> </ul>	2 2
6	_
6 7 12 T 1 1 1 1 1 1 1 1 1 1 1 1 1 1 1 1 1	<b>5</b> )
Bracket not	

Mounting bolt kit (KIT-BOLT-24)
Kit includes mounting hardware you need to install any Fontaine 12", 16" or 24" inch sliding mount to the trucks Quantity 20 outboard angles (includes 20 Grade 8 bolts with matching locknuts and 40 hardened washers).

included in kit

### Replace

### Upgrade to the lighter LWB setup

Slide rails Part Number	Mounted Height*	Slide Travel	Overall Length
ASYLWB612	6.75"	12"	33"
ASYLWB624	6.75"	24"	45"
ASYLWB712	7.25"	12"	33"
ASYLWB716	7.25"	16"	39"
ASYLWB724	7.25"	24"	45"
ASYLWB736	7.25"	36"	57"
ASYLWB812	8.25"	12"	33"
ASYLWB816	8.25"	16"	39"
ASYLWB824	8.25"	24"	45"
ASYLWB912	9.25"	12"	33"
ASYLWB916	9.25"	16"	39"
ASYLWB924	9.25"	24"	45"
ASYLWB1012	10.25"	12"	33"
ASYLWB1016	10.25"	16"	39"
ASYLWB1024	10.25"	24"	45"

\*Height is measured from top of truck frame to top of fifth wheel

All assembly part numbers include bracket and slide rail



For additional height and slide length options replacing the ATB, please email: Parts@fifthwheel.com

### Heavy duty air slide bracket and rails



### Repair

### Bracket pin and bushing kit (KIT-PIN-191)

Item	Qty.
1-piece bushing	2
Bracket pin	2
Bracket retainer pin	2
Cotter pin	2



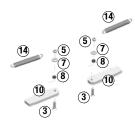
### **Bushing kit (BSH-150)**

1-piece bushing



#### Repair kit (KITRPRAWB)

3	Flat head socket, 1/2" -13 x 2",	2
	grade 5	
<b>5</b>	Hex jam nut, 1/2" -13, NY	2
7	Flat washer, 1/2" I.D., .132 Type A	2
8	Spacer bushing	2
10	Locking wedge slide assembly	2
14)	Locking member spring	2



### Rebuild

### Rebuild kit (KITRXAWB)

Item	n Description	Qty
1	Spacer bushing	2
2	B Flat head socket, 1/2" -13 x 1",	2
3	grade 5 Flat head socket, 1/2" -13 x 2",	3
4	grade 5 Hex head bolt, 1/2" -13 x 1.2",	1
<b>⑤</b>	grade 5 Hex jam nut, 1/2" -13, NY	5
<u>6</u>	Hex lock nut, 1/2" -13, grade "C"	2
7	Flat washer, 1/2" I.D., .132 Type A	8
8	Spacer bushing	5
(9)	Pull bar slide bracket	1
(10)	Locking wedge slide assembly	2
(1) (1)	Pull bar slide bracket	1
12	Latching Lever	1
<b>13</b>	Composite Air Cylinder	1
(14)	Locking member spring	2



Mounting bolt kit (KIT-BOLT-24)
Kit includes mounting hardware you need to install any Fontaine 12", 16" or 24" inch sliding mount to the trucks Quantity 20 outboard angles (includes 20 Grade 8 bolts with matching locknuts and 40 hardened washers).

### Replace

### Cylinder kit (CYL-COMP)

Item	Description	Qty
	Spacer bushing	2
	Composite Air Cylinder	1
3	Flat head socket, 1/2" -13 x 1-1/2",	1
	grade 5	
	Flat washer, 1/2" I.D., .132 Type A	2
<b>6</b>	Hex lock nut, 1/2" -13, grade "C"	2



Air slide bracket Part Number	Mounted Height*
BKTAWB6PT	6-3/4"
BKTAWB7PT	7-3/4"
BKTAWB8PT	8-3/4"
BKTAWB9PT	9-3/4"
BKTAWB10PT	10-3/4"

<sup>\*</sup>Height is measured from top of truck frame to top of fifth wheel



Slide rails Part Number	Slide Travel	Overall Length
SLR12B	12"	42"
SLR16B	16"	46"
SLR24B	24"	54"
SLR36B	36"	66"
SLR48B	48"	78"







### HDS No-Tilt Ready Heavy duty air slide bracket and rails

### Repair

### **Bracket pin kit (KIT-PIN-HDLLB)**

Item	Description	Qty.
Lower	bracket bushing	2
Upper	bracket bushing	2
Bracke	et pin	2
Bracke	et retainer pin	2
Cotter	pin	2
Bracke	et liner	2
	Aller-	




### **Bushing kit (BSH-HDLLB)**

Lower bracket bushing
Upper bracket bushing
Bracket liner
2



### **Repair kit (KITRPRNWB)**

1) 1/2" x 1-3/4" screw	_	2
② Spacer bushing		2
3 1/2" washer		2
4 1/2" hex lock nut		2
Spring		2
(6) Locking wedge		2

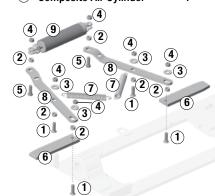


### Rebuild

### Rebuild kit (KITRXNWB)

Iteili	Description	Qty.
1	1/2" x 1-3/4" screw	4
2	Spacer bushing	6
3	1/2" washer	4
4	1/2" hex lock nut	6
<b>(5</b> )	1/2" x 1-1/2" hex bolt	2
<b>6</b>	Locking wedge	2
7	Spring	2
8	Linkage	2
<b>(9</b> )	Composite Air Cylinder	1

Λŧν



#### No-Tilt kit (KIT-NO-TILT)



Aftermarket No-Tilt Kit. HDS mounts can be converted to no-tilt fifth wheels by ordering easy to install kit (part number KIT-NO-TILT). Same kit works for PMH or PMX mounts.

No-tilt mount kits are not available for 7" height fifth wheels.

### **Mounting bolt kit (KIT-BOLT-24)**

Kit includes mounting hardware you need to install any Fontaine 12" or 24" inch sliding mount to the trucks outboard angles (includes 20



| outboard angles (includes 20 | duality 21 | Grade 8 bolts with matching locknuts and | 40 hardened washers).

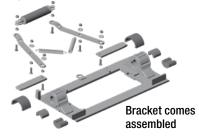
### **Replace**

### Cylinder kit (CYLNWB)

· ,	indoi itit (OTEITID)	
Item	Description	Qty.
2	Spacer bushing	2
4	1/2" 13 Grade C hex lock nut	2
<b>(5</b> )	1/2" x 1-1/2" hex bolt	2
9	Composite Air Cylinder	1
	(4) (2) (5) (5)	
	<b>(5</b> )	

Air slide bracket Part Number	Mounted Height*
BKTHDS7PT	7"
BKTHDS8PT	8"
BKTHDS9PT	9"
BKTHDS10PT	10"

\*Height is measured from top of truck frame to top of fifth wheel



Slide rails	Slide	Overall
Part Number	Travel	Length
SLRHDS-12	12"	42"
SLRHDS-24	24"	54"
SLRHDS-36	36"	66"
SLRHDS-48	48"	78"
SLRHDS-60	60"	90"
SLRHDS-72	72"	102"
		1
Mi.		1
100		



### Extra heavy duty air slide bracket and rails



### Repair


### **Bushing kit (BSH-150)**

1-piece bushing



#### Repair kit (KITRPRAWB) 2 required for AWX

Flat head socket, 1/2" -13 x 2",	2
grade 5	
⑤ Hex jam nut, 1/2" -13, NY	2
Flat washer, 1/2" I.D., .132 Type A	2
8 Spacer bushing	2
① Locking wedge slide assembly	2
Locking member spring	2



To repair, use two KITRPRAWB for double locks

### **Replace**

### Cylinder kit (CYL-XAWX) Item Description ① Bushing, 5/16" ② Hex Bolt, 1/2"-13 X 1"

3 2 3 Hex Bolt, 1/2"-13 X 1.5" 1 Hex jam nut, 1/2" -13, grade "B"
 Hex lock nut, 1/2" -13, grade "C" 1 3

Qty.

6 Washer 1/2" XHD Air Cylinder



Individual brackets and rails are obsolete, see page 11-12 for complete assembly options.





### **Fixed Mounts**

### **FMA-D3 fixed mount**

FMA mounts (pairs)	Mounte	d Compatible Plates	Repai
Part Number	height	SLTPL6000	Pins a
BKT6FMA6375-D3*	6-3/8	SLTPL7000	Bushir
BKT6FMA7375-D3*	7-3/8	SLTPL7000CC	
BKTFMA8375-D3	8-3/8		
BKTFMA9375-D3	9-3/8	*6-3/8 and 7-3/8 are the only he	ights that

BKTFMA10375-D3 . . . . 10-3/8 include the front rocker limit blocks.

Repair kits for FMA Pins and bushings ......KIT-PIN-191 Bushings ...... BSH-150

> FMA-D3 models can be identified by the 4 bolt pattern.



The 6 bolt pattern FMA is now obsolete.

### **PML** plate mount

PML mounts Part # ASYPML6250	
ASYPML8250	8-1/4" 9-1/4"

**Compatible Plates** SLTPL6000 SLTPL7000 SLTPL7000CC

Repair kits for PML Pins, bushings and ..... KIT-PIN-LLB bracket liners Bushings ......BSH-LLB



### **BSL** welded fixed mount

BSL mounts (pairs)	Mounted
Part number	height
BKTBSL5375	5-3/8"
BKTBSL5875	5-7/8"
BKTBSL6875	6-7/8"
BKTBSL7875	7-7/8"
BKTBSL8875	8-7/8"
BKTBSL9875	9-7/8"

**Compatible Plates** SLTPL6000 SLTPL7000 SLTPL7000CC

Repair kits for PML Pins, bushings and ..... KIT-PIN-LLB bracket liners Bushings .....BSH-LLB

Note: Some welding required.



### **Stationary PS5 assembly**

PS5 Mounts	Mounted
Part #	height
ASYPS57375 <sup>1</sup>	7-3/8"
ASYPS58375	8-3/8"
ASYPS59375	9-3/8"
ASYPS510375	. 10-3/8"
ASYPS511375	. 11-3/8"

<sup>1</sup> Fontaine H7 heavy duty top plate (SLTPLH7) will not work with 7.375 height.

### **Compatible Plates** SLTPL7000<sup>2</sup> SLTPLH7

<sup>2</sup>Use SLTPL7000 with 7-3/8" models. Use 8-3/8" to 11-3/8" models with SLTPLH7.

### Repair kits for PML

Pins, bushings and ..... KIT-PIN-191 bracket liners Bushings ......BSH-150



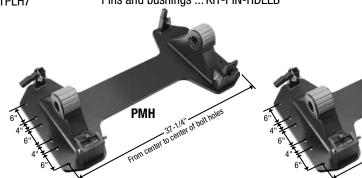
From center to center of both note

### **Stationary PMH and PMX assemblies**

Part #	Mounted
PMH Mounts	height
ASYPMH7500	7-1/2"
ASYPMH8500	8-1/2"
ASYPMH9500	9-1/2"
PMH Mounts	
ASYPMX7500	7-1/2"
ASYPMX8500	8-1/2"
ASYPMX9500	9-1/2"

### **Compatible Plates** SLTPLH7

Repair kits for PMH/PMX Pins and bushings ... KIT-PIN-HDLLB



### No-Tilt (Blocked) Fifth Wheels

### **BLH7AWB** No-Tilt (Blocked) air slide fifth wheels complete assemblies

H7 Blocked AWB Part Number	Fifth Wheel Height*	Slide Length	Weight
<b>BL</b> H7AWB775012		12"	602 lbs
<b>BL</b> H7AWB775016		16"	610 lbs
<b>BL</b> H7AWB775024	7-3/4"	24"	622 lbs
<b>BL</b> H7AWB775036		36"	642 lbs
<b>BL</b> H7AWB775048		48"	669 lbs
<b>BL</b> H7AWB875012		12"	611 lbs
<b>BL</b> H7AWB875016	8-3/4"	16"	619 lbs
<b>BL</b> H7AWB875024		24"	631 lbs
<b>BL</b> H7AWB875036		36"	651 lbs
<b>BL</b> H7AWB875048		48"	678 lbs

H7 Blocked AWB Part Number	Fifth Wheel Height	Slide Length	Weight
<b>BL</b> H7AWB975012		12"	620 lbs
<b>BL</b> H7AWB975016	== ///	16"	628 lbs
<b>BL</b> H7AWB975024	9-3/4"	24"	640 lbs
<b>BL</b> H7AWB975036		36"	660 lbs
<b>BL</b> H7AWB975048		48"	687 lbs
<b>BL</b> H7AWB1075012		12"	643 lbs
<b>BL</b> H7AWB1075016	10-3/4"	16"	651 lbs
<b>BL</b> H7AWB1075024		24"	663 lbs
<b>BL</b> H7AWB1075036		36"	683 lbs
<b>BL</b> H7AWB1075048		48"	710 lbs



Removing blocking bar converts "No-Tilt" blocked fifth wheel to standard fifth wheel that can tilt.

### Replacement Bar (For AWB and PS5 Brackets)

Replacement bar for Blocked H5092 and H7 top plate..... BAR-396-BK (For BLHAWB, BLHMWS and BLHPSA brackets)

### **BLH7PS5** No-Tilt (blocked) plate mount fifth wheel complete assemblies

H7 Blocked PS5 Part Number	Fifth Wheel Height	Weight
<b>BL</b> H7PS58375	8-3/8"	509 lbs
<b>BL</b> H7PS59375	9-3/8"	514 lbs
<b>BL</b> H7PS510375	10-3/8"	521 lbs
<b>BL</b> H7PS511375	11-3/8"	528 lbs



Removing blocking bar converts "No-Tilt" blocked fifth wheel to standard fifth wheel that can tilt.

### NHDS No-Tilt (Blocked) air slide fifth wheel complete assemblies

7000 HDS Part Number	H7 HDS Part Number (Add 70 lbs)	Fifth Wheel Height	Slide Length	7000 Weight
SL <b>7</b> NHDS800012	SL <b>H7</b> NHDS800012	8"		507 lbs
SL <b>7</b> NHDS900012	SL <b>H7</b> NHDS900012	9"	12"	516 lbs
SL <b>7</b> NHDS100012	SL <b>H7</b> NHDS100012	10"		526 lbs
SL <b>7</b> NHDS800024	SL <b>H7</b> NHDS800024	8"		530 lbs
SL <b>7</b> NHDS900024	SL <b>H7</b> NHDS900024	9"	24"	539 lbs
SL <b>7</b> NHDS100024	SL <b>H7</b> NHDS100024	10"		548 lbs
SL <b>7</b> NHDS800036	SL <b>H7</b> NHDS800036	8"		560 lbs
SL <b>7</b> NHDS900036	SL <b>H7</b> NHDS900036	9"	36"	569 lbs
SL <b>7</b> NHDS100036	SL <b>H7</b> NHDS100036	10"		578 lbs

7000 HDS Part Number	H7 HDS Part Number (Add 70 lbs)	Fifth Wheel Height	Slide Length	7000 Weight
SL <b>7</b> NHDS800048	SL <b>H7</b> NHDS800048	8"		589 lbs
SL <b>7</b> NHDS900048	SL <b>H7</b> NHDS900048	9"	48"	598 lbs
SL <b>7</b> NHDS100048	SL <b>H7</b> NHDS100048	10"		608 lbs
SL <b>7</b> NHDS800060	SL <b>H7</b> NHDS800060	8"		611 lbs
SL <b>7</b> NHDS900060	SL <b>H7</b> NHDS900060	9"	60"	620 lbs
SL <b>7</b> NHDS100060	SL <b>H7</b> NHDS100060	10"		630 lbs
SL <b>7</b> NHDS800072	SL <b>H7</b> NHDS800072	8"		634 lbs
SL <b>7</b> NHDS900072	SL <b>H7</b> NHDS900072	9"	72"	643 lbs
SL <b>7</b> NHDS100072	SL <b>H7</b> NHDS100072	10"		653 lbs





### NPMH & NPMX No-Tilt (blocked) plate mount fifth wheel complete assemblies

**NPMH** 39<sup>1</sup>/<sub>2</sub>" wide (37<sup>1</sup>/<sub>4</sub>" bolt centers)

7000 PMH Part Number	H7 PMH Part Number (Add 70 lbs)	Fifth Wheel Height	Bolt Centers	7000 Weight
SL <b>7</b> NPMH7500	SL <b>H7</b> NPMH7500	7-1/2"		395 lbs
SL <b>7</b> NPMH8500	SL <b>H7</b> NPMH8500	8-1/2"	37-1/4"	404 lbs
SL <b>7</b> NPMH9500	SL <b>H7</b> NPMH9500	9-1/2"		414 lbs

NPMX 40<sup>1</sup>/2" wide (38" bolt centers)

SL <b>7</b> NPMX7500	SL <b>H7</b> NPMX7500	7-1/2"		402 lbs
SL <b>7</b> NPMX8500	SL <b>H7</b> NPMX8500	8-1/2"	38"	407 lbs
SL <b>7</b> NPMX9500	SL <b>H7</b> NPMX9500	9-1/2"		417 lbs



Simply disengage the four stops to switch from a No-Tilt to a rocking fifth wheel. Quick. Easy. NO TOOLS.







### **Bracket Pin and Bushing Kits Bracket pin kit (KIT-PIN-LLB)**



Item	Qty.
2-piece bushing	2 Pairs
Bracket pin	2
Bracket retainer pin	2
Cotter pin	2
Bracket liner	2

### **Bracket pin kit (KIT-PIN-191)**



Item	Qty.
1-piece bushing	2
Bracket pin	2
Bracket retainer pin	2
Cotter pin	2

### Bracket pin kit (KIT-PIN-UNT)



Item	Qty.
1-piece bushing	2
Bracket pin	2
Bracket retainer pin	2
Cotter pin	2
Bracket Liner	2

### Bracket pin kit (KIT-PIN-3000)



Item	Qty.
Bracket liners	2
1-piece bushing	2
Bracket pin	2
Bracket retainer pin	2
Cotter pin	2

### **Bracket Pin and Bushing Kit Guide**

Top Plate Mount	Top Plate	Bracket Pin Kit	<b>Bushing Kit</b>
Sliding Brackets			
ATB	6000, 7000, 7000CC	KIT-PIN-LLB	BSH-LLB
AWB	7000, H5092, H7	KIT-PIN-191	BSH-150
AWB Blocked BLAWB	7000, H5092, H7	KIT-PIN-191	BSH-150
AWX	H5092, H7	_	BSH-150
LWB	6000, 7000, 7000CC	KIT-PIN-LLB	BSH-LLB
LWO	NT, 3000	KIT-PIN-UNT*	_
МТВ	6000, 7000, 7000CC	KIT-PIN-LLB	BSH-LLB
HDS & NHDS	7000, H7	KIT-PIN-HDLLB	BSH-HDLLB
HDI & NHDI	7000, H7	KIT-PIN-HDLLB	BSH-HDLLB
MWS	H5092, H7	KIT-PIN-191	BSH-150
NWB	6000	KIT-PIN-LLB	BSH-LLB
XPSA	X5092	_	BSH-150
ASB	NT, 3000	KIT-PIN-3000	-

### Pin and Bushing Kits

### Bracket Pin and Bushing Kits (Continued) Bracket pin kit (KIT-PIN-HDLLB)



Item	Qty.
2-piece bushing	2 Pairs
Bracket pin	2
Bracket retainer pin	2
Cotter pin	2
Bracket liner	2

### **Bushing Kits Bushing kit (BSH-HDLLB)**



Item	Qty.
2-piece bushing	2 Pairs
Bracket liner	2

### **Bushing kit (BSH-LLB)**



Item	Qty.
2-piece bushing	2 Pair
Bracket liner	2

### **Bushing kit (BSH-150)**



Item	Qty
1-piece bushing	2

Top Plate Mount	Top Plate	Bracket Pin Kit	<b>Bushing Kit</b>
Fixed Mount/Plate Mount			
APB	NT, 3000	KIT-PIN-UNT*	_
BSL	6000, 7000, 7000CC	KIT-PIN-LLB	BSH-LLB
BSM	6000, 7000, 7000CC	KIT-PIN-LLB	BSH-LLB
FMA	6000, 7000, 7000CC	KIT-PIN-191	BSH-150
FMA D3	6000, 7000, 7000CC	KIT-PIN-191	BSH-150
РМА	6000, 7000, 7000CC	KIT-PIN-LLB	BSH-LLB
PML	6000, 7000, 7000CC	KIT-PIN-LLB	BSH-LLB
PSA	H5092, H7	KIT-PIN-191	BSH-150
PS5	H5092, H7	KIT-PIN-191	BSH-150
PS5 Blocked	H5092, H7	KIT-PIN-191	BSH-150
PMH and PMX	H7	KIT-PIN-HDLLB	_
PMH and PMX Blocked	H7	KIT-PIN-HDLLB	_
SMB	NT, 3000	KIT-PIN-UNT*	_
XPSA	X5092	_	BSH-150

<sup>\*</sup>If 3000 Series top plate on the bracket or slide, use KIT-PIN-3000.

### Important Application Notes

### Top plate selection notes:

 For fifth wheel top plate selection guide see page 5. Air activated release styles are available on select models.

#### Mount selection notes:

 A sliding mount gives the owner more options. You can transfer weight between tractor axles, handle trailers with different kingpin settings, and vary vehicle combination lengths. A sliding mount fifth wheel also provides additional maneuverability, accommodates trailers with short landing gear clearance and allows the driver to extend the unit for maximum comfort when weight allows. If you choose a sliding mount, Fontaine offers a wide selection of slide lengths.

Stationary mount fifth wheels (plate or angle mounts) are an option and ideal for applications where the trailer kingpin position, kingpin weight, axle loading and vehicle length are constant or consistent when loaded. Stationary mount fifth wheels are usually lighter than sliding mount fifth wheels.

#### How to select fifth wheel



Choose "Support" menu, then "Choosing the right fifth wheel"

### Important application notes:

- If any single restriction factor within your application is surpassed within a given duty level, the next duty level must be selected.
- For more information on standard, moderate and severe duty, please review the duty class restrictions on page 24.
- When selecting a fifth wheel, if the application or vehicle usage places the maximum capacity on a certain fifth wheel, then the selection of a fifth wheel with a higher capacity is advised. For example, a tractor that is at a maximum vertical load of 50,000 lbs in a moderate duty application should be using a fifth wheel with a vertical load capacity of 55,000 lbs or greater. This additional capacity should give better service life over a longer period of time.

### Special applications:

 All logging, mining and oil field applications are considered severe duty. Do not select assemblies in the standard or moderate levels when a special application is designated.



### Minimum static load warning:

• Minimum static load warning!!! The trailer that is attached to the fifth wheel should impose a consistent vertical load. Repeated negative loading (trying to pull the fifth wheel off of the brackets with the kingpin) is not allowed. A minimum static load applied to the fifth wheel through the trailer is 10% of the gross trailer weight. See the load rating for the specific fifth wheel for maximum vertical load values.







Tankers and bulk trailers



Flatbeds, stretch and stake trailers



Lowbed trailers



Framed end and frameless dump trailers

**Important:** Contact your OEM or Fontaine Fifth Wheel for more information on the right fifth wheel for your application. Please refer to the Fontaine Fifth Wheel warranty statement for important warranty information. Selecting assemblies in conflict with this application guide without prior written approval from Fontaine engineering voids all warranties. For more information about duty class restrictions and applications see LT-076: Application guide at fifthwheel.com in the Literature section. LT-001: Instruction manual is also available in the Literature section.





**Duty Class Restrictions** 

With the Fontaine Fifth Wheel complete product line you can easily select the perfect fifth wheel for your application. We offer top plates and mounting options in a wide variety of sizes to handle even the most demanding applications.

To specify the right fifth wheel for your application two factors must be considered: load capacity and service conditions.

"Weight" refers to the amount of weight that a fifth wheel can handle. "Road type" refers to the operating environment and the type of equipment used in an application. "Travel type" refers to mileage between stops.

You don't choose a top plate based on "weight" only. Consider service conditions because a heavy load pulled on a paved road places less stress on a fifth wheel than a lighter load pulled in severe off-highway conditions.

The duty class restriction chart at right and No-Slack® top plate options chart (page 4) can be used as a guide to help you select the right fifth wheel.

Fontaine has an application guide (LT-076) that can be obtained at: www.fifthwheel.com (Choose "Support" and then "Spec My Truck").

If you need further assistance contact Fontaine Fifth Wheel at: 800-874-9780.

Standard Duty	
Weight:	Less than 95,000 lbs (43,000 kgs) gross
	combination weight (GCW)
Road type:	100% on-highway application on
	maintained concrete or asphalt roads
Travel type:	More than 30 miles between each couple
Axle limitation:	Maximum number of towed axles equals 3

Moderate Duty	
Weight:	Less than 115,000 lbs (52,000 kgs) gross
	combination weight (GCW)
Road type:	Less than 10% off-highway application on
	maintained concrete, asphalt, gravel or
	crushed rock roads
Travel type:	No minimum mileage between couples
Axle	Maximum number of toward extended to
limitation:	Maximum number of towed axles equals 4

Heavy Duty	
Weight:	Less than 140,000 lbs. (63,500 kgs)
	gross combination weight (GCW)"
	Less than 10% off-highway application on
Road type:	maintained concrete, asphalt, gravel or
	crushed rock roads
Travel type:	No minimum mileage between couples.
Axle limitation:	No axle limitations

Severe Duty	
Weight:	More than 115,000 lbs. (52,000 kgs)
	gross combination weight (GCW)
Road type:	Any off-highway application on all road
	types including non-maintained roads
Travel type:	No minimum mileage between couples
Axle limitation:	No axle limitations
	All logging, mining and oil field applications
Special	fall into this category regardless of
applications:	anticipated weight, road type or number of
	axles



On-line selection guide is available. Scan code or go to: www.fifthwheel.com Choose "Support" then choose "Spec My Truck"

### Lubrication Instructions No-Slack® 6000, 7000, 7000CC, NT and H7

Inspect top plate (degrease if necessary). Lubricate grease channels in the top plate using a lithium complex lubricant, suitable for use in high pressure applications (all models except Clean Connect<sup>TM</sup>)

WARNING! Do not use an aftermarket lube plate (high density polyethylene) or grease packets on top of the fifth wheel or kingpin bolster plate in lieu of grease without prior approval by Fontaine.



Lubricate the top plate surface with a thin layer of grease-leave area around jaw and wedge free of grease (skip this step for the 7000CC Clean Connect<sup>TM</sup> model).



Note: For illustration purposes, red lubricant is used in these photos to show proper coverage. Your grease may have a different color.



Over-lubrication is costly and causes excessive build-up on fifth wheel components leading to lost revenue.

Remove any old grease from the jaw, wedge and the throat area of the fifth wheel, then close the lock and grease the jaw and wedge (all models)

Trip the locking mechanism with a pry bar by pushing the bumper off its seat. Keep hands out of the fifth wheel throat.



Separate the jaw and wedge with a screw driver and press the recommended lubricant between the serrated surfaces. Work the pull-handle back and forth to spread the lube over all surfaces. Also grease the Stationary Jaw and the Throat Area above the Stationary Jaw.

Grease mounting brackets (Skip this step for "LUBE FREE" models with bracket liner models)



applications please refer to page 27.



### Jaw & Wedge Adjustment No-Slack® 6000, 7000, 7000CC, NT and H7


### Insert test kingpin into fifth wheel throat to activate the lock



Insert a dimensionally correct test kingpin tool into the throat of the fifth wheel. Carefully push the kingpin in until the locking mechanism is activated. Keep your hands out of the fifth wheel throat.




### 3 Verify fifth wheel lock is activated



Verify that the pull handle is in the fully locked position (within 1" of the fifth wheel skirt).

### Adjust wedge stop rod



Check the travel of the wedge stop rod by pushing in on it. It should move in 1/4" with hand pressure and then spring back out. To obtain a proper setting, turn the wedge stop rod clockwise to reduce the gap and counter-clockwise to increase it. Adjust until the free travel is 1/4".

#### Hint:

If necessary, tap the wedge stop rod with a hammer to release a tight wedge.



IMPORTANT: Fontaine Training Videos are a great resource that can save time and improve the efficiency of your business. Subjects cover rebuilding a fifth wheel, coupling and uncoupling, maintenance and more. Check them out at http://www.fifthwheel.com/fifth-wheel-videos.html or scan this QR code with your mobile device.

### Cold Weather Maintenance No-Slack® 6000, 7000, 7000CC, NT and H7

### Note:



are in a region that experiences extreme and/or prolonged freezing temperatures (below  $0^{\circ}$ F) a thorough cleaning and

de-greasing of the fifth wheel should be performed followed by lubrication with a less viscous lubricant. Following is the recommended cold weather procedure. (Refer to LT-072 for lubricating instructions under normal conditions).

WARNING! You should never attempt to couple a fifth wheel that has snow, ice, or debris in the throat area. Improper coupling can occur possibly resulting in serious injury or death.

Remove all snow, ice and debris from the fifth wheel especially focusing on the throat area; and remove all hardened lubricants that bind the locking mechanism.



2 Lubricate top plate and locking mechanism.



Fontaine suggests the use of a lithium complex grease when applying lubricant (see LT-072 for lubricating instructions). However, in extreme cold conditions a less viscous lubricant should be used, such as: 90-weight oil, diesel fuel, kerosene, motor oil, etc. (unless prohibited by government regulations). This will help ensure proper movement and lubrication of the locking mechanism in extreme cold weather. This less viscous lubricant can be distributed using a spray bottle. Be sure to spray the top surface of the fifth wheel and all moving components including the pull handle, throat area (jaw and wedge) and secondary lock. Fontaine recommends that you contact your specific lubricant manufacturer for guidelines on mixing compatibility of any lubricant.

After application of fresh lubricant, open and close the lock several times to make sure that it is operating freely.





# Switch to Genuine Fontaine No-Slack® **We make it EASY**

Select complete assemblies now up to 50% off!







- Each complete assembly includes top plate and mount.
- Easily bolts to existing outboard angles for a quick, easy conversion.
- Now you can run with the best for less. We make it EASY at the Fontaine Conversion Center.

www.fifthwheel.com/convert

### Mounting Bolt Kit KIT-BOLT-24

Kit has hardware you need to install any Fontaine 12", 16" or 24" sliding mount to the truck chassis. Same kit can be used for fixed mounts (includes 20 Grade 8 bolts with matching locknuts and 40 hardened washers).

### **Helpful On-Line Information**

Scan these links, or go to fifthwheel.com

### How to select fifth wheel



Choose "Support" menu, then "Spec my Truck"

#### Operation/Maintenance Videos



Choose "Videos" menu.

#### **Troubleshooting Support**



Choose "Support" menu Then "Troubleshooting"

### **Helpful Documents**



Choose "Literature"





